The Mainstream School Accessibility Matrix

This Matrix gives an indication of which tax funded mainstream schools within the County offer pupils with physical disabilities (PD), reasonable access to the curriculum. For the purposes of this matrix, accessibility is defined in three main bands, Blue, Yellow, and White. A further band, Green, is included to show where works are taking place that will likely improve accessibility. Schools are listed within their relevant educational district (pyramids) to include feeder schools where appropriate.

- These are schools that have reasonable access to the curriculum and supporting accommodation, as well as a fully functioning Bathroom Management Area (BMA).
- These are schools where access to the curriculum and supporting accommodation is limited and additional work is needed to be able to better accommodate students with PD. These schools do not have a BMA.
- These are schools at which building work is on site or planned to be carried out within the LA's various building programs and may include specific access works. Once these works are completed these schools will be given either a blue or yellow rating.
- These are schools which have challenging accessibility issues or are yet to be assessed for specific PD accessibility purposes. These are schools where, consequently, the LA will need to consider providing greater resources to enable PD pupils to be able to access the curriculum and supporting accommodation or schools that are not able to be fully adapted.

Reviewing Education Provision

The Council constantly reviews all educational provision, it's program of school building works, and other relevant funding sources. Therefore, the following Matrix is subject to frequent update. The Matrix is maintained by the Operational Manager Accommodation, Corporate Landlord Services, Commercial & Change, Worcestershire County Council.

Area Pyramids indicating feeder schools

Bewdley Pyramid

The Bewdley Area comprises the Town of Bewdley together with the civil parishes of:

Bayton, Bewdley, Kidderminster Foreign, Mamble, Ribbesford, Rock, Upper Arley

High Schools	The Bewdley School and Sixth Form Centre
Named Feeder Schools	 Bayton CE Primary Bewdley Primary Far Forest Lea Memorial CE PrimarySt Anne's CE Primary Upper Arley CE Primary

Notes

There are two catchment area High schools for children living within the Bayton and Mamble civil parishes. The Bewdley School and Sixth Form Centre and Lacon Childe High School which is in Shropshire.

- Schools with reasonable access to the curriculum and supporting accommodation, and Bathroom Management Area (BMA).
- Schools where access to the curriculum and supporting accommodation is limited. These schools do not have a BMA.
- Schools where building work is on site or planned to be carried out
- Oschools which have challenging accessibility issues or are yet to be assessed for specific PD accessibility purposes.

Bromsgrove Pyramid

The Bromsgrove Area comprises the Town of Bromsgrove together with the civil parishes of:

Alvechurch, Barnt Green, Belbroughton (Part) - Dordale and Fairfield, Beoley, Bourneheath, Catshill, Cofton Hackett (Part) - Kendall End Road to Cofton Church Lane, Dodderhill (Part), Dodford and Grafton, Finstall, Hanbury, Lickey (Part), Stoke Prior, Wythall (Part)

High Schools	North Bromsgrove High	South Bromsgrove High	North Bromsgrove High and South Bromsgrove High
Named Feeder Schools	Catshill MiddleParkside Middle	○ Aston Fields MiddleSt Johns CE Middle School Academy	Alvechurch CE Middle

Middle Schools	AlvechurchCE Middle	○ AstonFieldsMiddle	○ Catshill Middle	Parkside Middle	St Johns CE Middle School Academy
Named Feeder Schools	 Beoley First Blackwell First Crown Meadow First St Andrew's CE First 	Charford FirstFinstall FirstHanbury CE FirstFirstStoke PriorFirst	Catshill First & NurseryFairfield FirstLickey End First	Dodford FirstMeadows FirstThe Orchards School	No named feeder schools

The following schools do not have any feeder school links to middle schools in Bromsgrove			
 Millfields First 			
 St Peter's Catholic First* 			

^{*} St Peter's Catholic First - Please refer to end of Section for pyramid arrangements relating to Catholic Schools.

- Schools with reasonable access to the curriculum and supporting accommodation, and Bathroom Management Area (BMA).
- Schools where access to the curriculum and supporting accommodation is limited. These schools do not have a BMA.
- Schools where building work is on site or planned to be carried out
- Schools which have challenging accessibility issues or are yet to be assessed for specific PD accessibility purposes.

Droitwich Pyramid

The Droitwich Area comprises Droitwich Spa together with the civil parishes of:

Dodderhill (Part), Doverdale, Elmbridge, Elmley Lovett, Hadzor (Part), Hampton Lovett, Hindlip Huddington (Part), Martin Hussingtree, North Claines (Part), Oddingley (Part), Ombersley, Rushock, Salwarpe, Tibberton, Upton Warren, Westwood

High Schools	 Droitwich Spa High 				
Named Feeder Schools	Westacre Middle Witton Middle				
Middle Schools	Westacre Middle Witton Middle				
Named Feeder Schools	 Chawson Community First Cutnall Green CE Primary Ombersley Endowed First St Peter's Droitwich CofE Academy Sytchampton Endowed Primary 	 Chawson Community First Hindlip CE First St Peter's Droitwich CofE Academy 			
	Tibberton CE FirstWestlands First	 Westlands First 			

The following schools do not have any feeder school links to middle schools
O St Joseph's Catholic Primary*

^{*} St Joseph's Catholic Primary - Please refer to end of Section for pyramid arrangements relating to Catholic Schools

Key Notes- Color coding

• Schools with reasonable access to the curriculum and supporting accommodation, and Bathroom Management Area (BMA).

Wychbold First & Nursery

- Schools where access to the curriculum and supporting accommodation is limited. These schools do not have a BMA.
- Schools where building work is on site or planned to be carried out
- Schools which have challenging accessibility issues or are yet to be assessed for specific PD accessibility purposes

Evesham Pyramid

The Evesham Area comprises the Town of Evesham together with the civil parishes of:

Abbots Morton, Aldington, Ashton under Hill, Aston Somerville, Badsey, Beckford, Bickmarsh, Birlingham (see note i below), Bredon, Bredon's Norton, Bretforten, Bricklehampton, Broadway, Charlton, Childswickham, Church Lench, Cleeve Prior, Conderton, Cropthorne, Eckington, Elmley Castle, Harvington, Hinton on the Green, Honeybourne, Kemerton, Norton and Lenchwick, North and Middle Littleton, Offenham, Overbury, Pebworth, Rous Lench, Sedgeberrow, South Littleton, Wickhamford

High Schools	Prince Henry's High		• T	The De Montfort School	
Named Feeder Schools	Bredon Hill AcademySt Egwin's CE Middle		 Bengeworth Academy Blackminster Middle St Andrew's CE First** St Richard's CE First 		
Middle Schools	Bredon Hill Academy	St Egwin's	CE Middle	Blackminster Middle	
Named Feeder Schools	 Ashton under Hill First Bredon Hancock's Endowed CE First Broadway First Cropthorne with Charlton CE First Eckington CE First* Elmley Castle CE First Overbury CE First OSt Mary's Catholic Primary Broadway Sedgeberrow CE First 	Church LetHarvingtoSt AndrewSwan L	on CE First 's CE First**	 Badsey First Bretforton Village School Cleeve Prior CE First Offenham CE First Pebworth First The Littletons School 	

The following schools do not have any feeder school links to middle or high schools

Honeybourne Primary
 O St Mary's Catholic Primary
 Evesham***

- Schools with reasonable access to the curriculum and supporting accommodation, and Bathroom Management Area (BMA).
- Schools where access to the curriculum and supporting accommodation is limited. These schools do not have a BMA.
- Schools where building work is on site or planned to be carried out
- Schools which have challenging accessibility issues or are yet to be assessed for specific PD accessibility purposes

Children resident in Birlingham are part of a shared catchment area with Eckington C. E. First in the Evesham area and Defford-cum-Besford C. E. First in the Pershore area. This shared catchment area also applies to the Middle and High schools of Bredon Hill Academy and Prince Henry's High in the Evesham area and St Barnabas C. E. First and Middle, Drakes Broughton and Pershore High S

- Schools with reasonable access to the curriculum and supporting accommodation, and Bathroom Management Area (BMA).
- Schools where access to the curriculum and supporting accommodation is limited. These schools do not have a BMA.
- Schools where building work is on site or planned to be carried out
- OSchools which have challenging accessibility issues or are yet to be assessed for specific PD accessibility purposes

^{*} Eckington CE First has part of its catchment area feeding into Drakes Broughton St. Barnabas in the Pershore pyramid.


^{**} St. Andrew's CE First has part of its catchment area feeding into St Egwin's Middle and part feeding into The De Montfort School

^{***} St Mary's Catholic Primary - Please refer to end of Section for pyramid arrangements relating to Catholic Schools

Hagley Pyramid

The Hagley Area comprises the civil parishes of:

Belbroughton (Part) - (excluding Dordale and Fairfield), Broome, Churchill and Blakedown, Clent, Hagley, Romsley



Please refer to end of Section for pyramid arrangements relating to Catholic Schools, including Hagley Catholic High School.

- Schools with reasonable access to the curriculum and supporting accommodation, and Bathroom Management Area (BMA).
- Schools where access to the curriculum and supporting accommodation is limited. These schools do not have a BMA.
- Schools where building work is on site or planned to be carried out
- Oschools which have challenging accessibility issues or are yet to be assessed for specific PD accessibility purposes

The Kidderminster Pyramid

The Kidderminster Area comprises the Town of Kidderminster together with the civil parishes of:

Chaddesley Corbett, Stone, Wolverley, Cookley

High Schools	Baxter Business and Enterprise College	Holy TrinitySchool	○ King Charles I	Wolverley CESecondary
Named Feeder Schools	 Birchen Coppice Primary Foley Park Primary Franche Community Primary St John's CE Primary Sutton Park Primary 	No named feeder schools	 Chaddesley Corbett Endowed Primary Comberton Primary Heronswood Primary Offmore Primary St George's CE Primary 	 Cookley Sebright Primary St Catherine's CE Primary St Mary's CE Primary St Oswald's CE Primary Wolverley Sebright Primary

The following schools do not have any feeder school links to high schools in Kidderminster

St Ambrose Catholic Primary*

NB Holy Trinity School is a Free School in Kidderminster that does not have any feeder school links.

- Schools with reasonable access to the curriculum and supporting accommodation, and Bathroom Management Area (BMA).
- Schools where access to the curriculum and supporting accommodation is limited. These schools do not have a BMA.
- Schools where building work is on site or planned to be carried out
- Oschools which have challenging accessibility issues or are yet to be assessed for specific PD accessibility purposes

^{*} St Ambrose Catholic Primary - Please refer to end of Section for pyramid arrangements relating to Catholic Schools

Malvern Pyramid

High Schools	Dyson Perrins CE High	The Chase		
	Callow End	CE Primary		
	Great Malve	ern Primary		
	Grove PrimaryLeigh & Bransford Primary			
	 Madresfield CE Primary 			
	Malvern Parish CE Primary			
	Malvern Vale Primary			
	○ Malvern Wells CE Primary			
	 Northleigh CE Primary 			
	 Powick CE Primary 			
	 Rushwick CE Primary 			
	St James' CE Primary			
	○ St Joseph's Catholic Primary			
	St Matthias CE Primary			
	 Somers Park Primary 			
	Suckley	Primary		
	○ Wyche CE	E Primary		

NB The High Schools in Malvern do not have feeder school as part of their admission arrangements. Please refer to

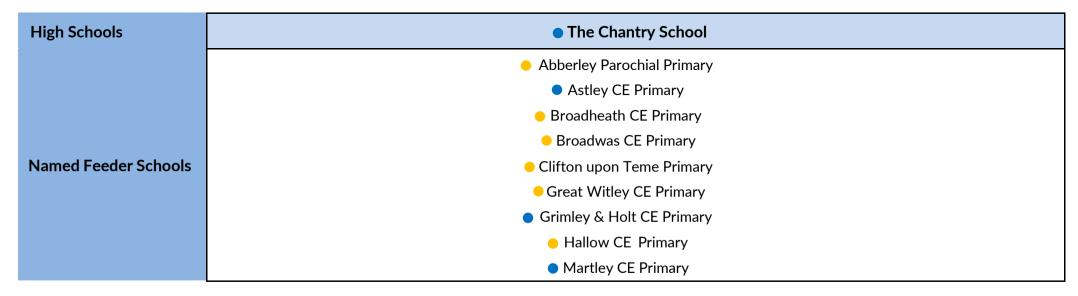
- Schools with reasonable access to the curriculum and supporting accommodation, and Bathroom Management Area (BMA).
- Schools where access to the curriculum and supporting accommodation is limited. These schools do not have a BMA.
- Schools where building work is on site or planned to be carried out
- Oschools which have challenging accessibility issues or are yet to be assessed for specific PD accessibility purposes

end of Section for pyramid arrangements relating to Catholic.

Martley Pyramid

The Martley area comprises of the following civil parishes:

Droitwich Abberley, Astley and Dunley, Broadheath, Broadwas, Clifton on Teme, Cotheridge, Doddenham, Great Witley, Grimley, Hallow, Hillhampton, Holt, Kenswick, Knightwick, Little Witley, Lower Sapey, Lulsley, Martley, Pensax, Shelsley Beauchamp, Shelsley Kings, Shelsley Walsh, Shrawley, Stanford with Orleton, Stockton on Teme, Wichenford, plus the Menith Wood locality in the civil parish of Lindridge, plus the Crown East locality in the civil parish of Rushwick.



Please refer to end of Section for pyramid arrangements relating to Catholic Schools

- Schools with reasonable access to the curriculum and supporting accommodation, and Bathroom Management Area (BMA).
- Schools where access to the curriculum and supporting accommodation is limited. These schools do not have a BMA.
- Schools where building work is on site or planned to be carried out
- Oschools which have challenging accessibility issues or are yet to be assessed for specific PD accessibility purposes

Pershore Pyramid

The Pershore Area comprises the Town of Pershore together with the civil parishes of:

Abberton, Besford, Birlingham (see note i below), Bishampton, Bredicot, Broughton Hackett, Churchill, Cookhill (Part), Crowle, Defford, Dormston, Drakes Broughton and Wadborough, Fladbury, Flyford Flavell, Grafton Flyford, Great Comberton, Hadzor (Part), Hill and Moor, Himbleton, Huddington (Part), Inkberrow, Kington, Little Comberton, Naunton Beauchamp, North Piddle, Norton Juxta Kempsey, Oddington (Part), Peopleton, Pinvin, Pirton, Spetchley, Stock and Bradley (Part), Stoulton, Strensham, Throckmorton, Upton Snodsbury, White Ladies Aston, Wick, Wyre Piddle

High Schools		Pershore High	
Named Feeder Schools	 Abbey Park Middle Flyford Flavell Primary School Inkberrow Primary Norton Juxta Kempsey Primary Orchard Primary St Barnabas CE First & Middle St Nicholas' CE Middle 		
Middle Schools	Abbey Park Middle	St Barnabas CE First & Middle	St Nicholas' CE Middle
Named Feeder Schools	Abbey Park First & NurseryOrchard Primary	 Defford cum Besford CE First Eckington CE First * Norton Juxta Kempsey CE Primary 	 Crowle CE First Fladbury CE First Flyford Flavell Primary Himbleton CE Primary Inkberrow Primary Pinvin CE First Upton Snodsbury CE First

- Schools with reasonable access to the curriculum and supporting accommodation, and Bathroom Management Area (BMA).
- Schools where access to the curriculum and supporting accommodation is limited. These schools do not have a BMA.
- Schools where building work is on site or planned to be carried out
- Oschools which have challenging accessibility issues or are yet to be assessed for specific PD accessibility purposes

The following schools do not have any feeder school links to middle or high schools in Pershore

Holy Redeemer Catholic
 Primary*

Notes on Admissions

Children resident in Birlingham attending Eckington C. E. First School as the catchment area school should consider transfer, on attaining nine years of age, to Drakes Broughton, St Barnabas C. E. First and Middle School (Pershore Area) as this is the catchment area school at that age. Parents should also be aware there is no catchment area priority to Middle Schools in the Evesham area. Children in First Schools are not prohibited from making applications to Primary or Middle Schools.

- Schools with reasonable access to the curriculum and supporting accommodation, and Bathroom Management Area (BMA).
- Schools where access to the curriculum and supporting accommodation is limited. These schools do not have a BMA.
- Schools where building work is on site or planned to be carried out
- Oschools which have challenging accessibility issues or are yet to be assessed for specific PD accessibility purposes

^{*} Holy Redeemer Catholic Primary - Please refer to end of Section for pyramid arrangements relating to Catholic Schools

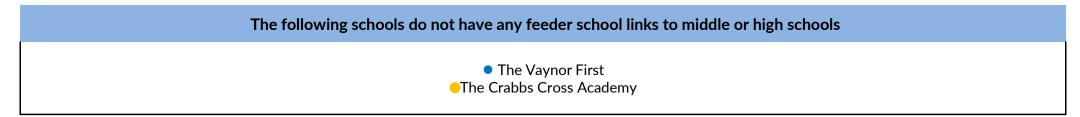
Redditch Pyramid

The Redditch Area comprises the Town of Redditch together with the civil parishes of:

Bentley Pauncefoot, Cookhill (Part), Feckenham, Stock and Bradley, Tutnall and Cobley

High Schools	RidgewaySecondary	RSA Academy Arrowvale	Trinity High School and Sixth Form Centre	Tudor Grange Academy Redditch
Named Feeder Schools	Astwood Bank PrimaryFeckenham CE Primary	Church Hill MiddleIpsley RSA Academy	Birchensale MiddleWalkwood Church of England Middle	No named feeders
	Webheath Academy		Woodfield Academy	

Middle Schools	○Birchensale Middle	Church Hill Middle	■ Ipsley RSA Academy	Walkwood Middle	Woodfield Academy
Named Feeder Schools	 Batchley First Holyoakes Field First St Luke's CE First St Stephen's CE First Tardebigge CE First 	Abbeywood FirstMoon's Moat First	 Matchborough First Academy Arrow Valley First Tenacres First 	No named feeders	Oak Hill FirstSt George's CE FirstWoodrow First



- Schools with reasonable access to the curriculum and supporting accommodation, and Bathroom Management Area (BMA).
- Schools where access to the curriculum and supporting accommodation is limited. These schools do not have a BMA.
- Schools where building work is on site or planned to be carried out
- Oschools which have challenging accessibility issues or are yet to be assessed for specific PD accessibility purposes

Notes on Admissions

- * Woodrow First the catchment area for Woodrow First school is within the designated catchment area for Tudor Grange Academy Redditch at high school age. Parents should be aware there is no catchment area priority to Trinity High School from within the Woodrow First catchment area.
- ** Webheath Academy Primary the catchment area for Webheath Academy Primary School is within the designated shared catchment area for Trinity High and Tudor Grange Academy Redditch.
- *** Walkwood Church of England Middle School does not have feeder school as part of its admission arrangements.

Please refer to end of Section for pyramid arrangements relating to Catholic Schools including St Bede's Catholic Middle School.

- Schools with reasonable access to the curriculum and supporting accommodation, and Bathroom Management Area (BMA).
- Schools where access to the curriculum and supporting accommodation is limited. These schools do not have a BMA.
- Schools where building work is on site or planned to be carried out
- Oschools which have challenging accessibility issues or are yet to be assessed for specific PD accessibility purposes

The Rubery Area comprises Rubery (that part falling within the administrative county of Worcester) together with the civil parishes of: Cofton Hackett (Part), Frankley (Part), Lickey (Part)

High Schools	 Waseley Hills High School & Sixth Form Centre
	Beaconside Primary & Nursery
Named Feeder Schools	 Holywell Primary & Nursery
	 Lickey Hills Primary

- Schools with reasonable access to the curriculum and supporting accommodation, and Bathroom Management Area (BMA).
- Schools where access to the curriculum and supporting accommodation is limited. These schools do not have a BMA.
- Schools where building work is on site or planned to be carried out
- Schools which have challenging accessibility issues or are yet to be assessed for specific PD accessibility purposes

Stourport Pyramid

High Schools

The Stourport Area comprises the Town of Stourport together with the civil parish of: Hartlebury

No named feeders
The following schools do not have any feeder school links to middle or high schools
 St Wulstan's Catholic Primary** St Bartholomew's CE Stourport Burlish Park Wilden All Saints CE Hartlebury CE

○ The Stourport High School & Sixth Form Centre

Lickhill

- Schools with reasonable access to the curriculum and supporting accommodation, and Bathroom Management Area (BMA).
- Schools where access to the curriculum and supporting accommodation is limited. These schools do not have a BMA.
- Schools where building work is on site or planned to be carried out
- Schools which have challenging accessibility issues or are yet to be assessed for specific PD accessibility purposes

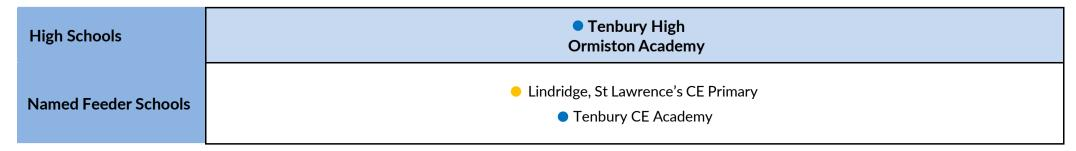
Pupils at Sytchampton Endowed Primary School can choose to transfer to a Middle school for year 5 in Droitwich or remain at the school, transferring to a High school for year 7 in Stourport or elsewhere.

** St Wulstan's Catholic Primary - Please refer to end of Section for pyramid arrangements relating to Catholic Schools

Tenbury Pyramid

The Tenbury Area comprises of the Parish of Tenbury together with the civil parishes of:

Bockleton, Eastham, Hanley, Knighton on Teme, Kyre, Lindridge*, Rochford, Stoke Bliss




^{*}Pupils in the Menith Wood locality in the civil parish of Lindridge attend schools in the Martley areaSixth Form Education for Tenbury pupils is provided in Ludlow, Shropshire

- Schools with reasonable access to the curriculum and supporting accommodation, and Bathroom Management Area (BMA).
- Schools where access to the curriculum and supporting accommodation is limited. These schools do not have a BMA.
- Schools where building work is on site or planned to be carried out
- Oschools which have challenging accessibility issues or are yet to be assessed for specific PD accessibility purposes

Upton Pyramid

The Upton upon Severn area comprises of the Town of Upton upon Severn together with the civil parishes of: -

Berrow, Birtsmorton, Bushley, Castlemorton, Croome D'Abitot, Earl's Croome, Eldersfield, Hanley Castle, Hill Croome, Holdfast, Kempsey, Longdon, Pendock, Pendock (Det.), Queenhill, Ripple, Severn Stoke, Welland



- Schools with reasonable access to the curriculum and supporting accommodation, and Bathroom Management Area (BMA).
- Schools where access to the curriculum and supporting accommodation is limited. These schools do not have a BMA.
- Schools where building work is on site or planned to be carried out
- Oschools which have challenging accessibility issues or are yet to be assessed for specific PD accessibility purposes

Worcester Pyramid

The Worcester City Area comprises the City of Worcester together with the civil parishes of:

North Claines as it extends beyond the city boundary, except that in part of the parish to the east of the railway line and north of the A449 road; the excepted part is contributory to the Droitwich area. Whittington is also included within the Worcester City area.

High Schools	Bishop PerowneCE College*	Christopher Whitehead Language College	Nunnery Wood High	Tudor Grange Academy Worcester
Named Feeder Schools	No named feeder schools	 Hallow CE Primary Honeywell Primary Oldbury Park Primary Pitmaston Primary Rushwick Primary St Clement's CE Primary Our Lady Queen of Peace Catholic Primary 	 Cherry Orchard Primary Lyppard Grange Primary Nunnery Wood Primary Perry Wood Primary & Nursery Red Hill CE Primary Stanley Road Primary Whittington CE Primary 	Tudor Grange Academy Primary Perdiswell

The following schools do not have any feeder school links to high schools

- Schools with reasonable access to the curriculum and supporting accommodation, and Bathroom Management Area (BMA).
- Schools where access to the curriculum and supporting accommodation is limited. These schools do not have a BMA.
- Schools where building work is on site or planned to be carried out
- Oschools which have challenging accessibility issues or are yet to be assessed for specific PD accessibility purposes

Carnforth Primary	
 Claines CE Primary 	
 Cranham Primary 	
 Hollymount School 	
Northwick Manor Primary	
 North Worcester Primary Academy 	
 Oasis Academy Warndon 	
 St Barnabas CE Primary 	
St George's CE Primary	
 St George's Catholic Primary* 	
O St Joseph's Catholic Primary*	

^{*} St George's Catholic Primary & St Joseph's Catholic Primary - Please refer to end of Section for pyramid arrangements relating to Catholic Schools.

Wythall Pyramid

- Schools with reasonable access to the curriculum and supporting accommodation, and Bathroom Management Area (BMA).
- Schools where access to the curriculum and supporting accommodation is limited. These schools do not have a BMA.
- Schools where building work is on site or planned to be carried out
- OSchools which have challenging accessibility issues or are yet to be assessed for specific PD accessibility purposes

The Wythall Area comprises the civil parish of Wythall.

High Schools	Woodrush High School
Named Feeder Schools	 Meadow Green Primary The Coppice Primary

Notes on Admissions

Please refer to end of Section for pyramid arrangements relating to Catholic Schools

Catholic Pyramid

- Schools with reasonable access to the curriculum and supporting accommodation, and Bathroom Management Area (BMA).
- Schools where access to the curriculum and supporting accommodation is limited. These schools do not have a BMA.
- Schools where building work is on site or planned to be carried out
- OSchools which have challenging accessibility issues or are yet to be assessed for specific PD accessibility purposes

High Schools	Blessed EdwardOldcorneCatholicCollege*	Hagley Catholic High**	Redditch St Augustine's Catholic High
Named Feeder Schools	 Broadway St Mary's Catholic Primary Droitwich St Joseph's Catholic Primary Evesham St Mary's Catholic Primary Malvern St Joseph's Catholic Primary Pershore Holy Redeemer Catholic Primary Worcester Our Lady Queen of Peace Catholic Worcester St George's Catholic Primary Worcester St Joseph's Catholic Primary 	 Kidderminster St Ambrose Catholic Primary Stourport St Wulstan's Catholic Primary 	 Redditch, St. Bede's Catholic Middle Walkwood Church of England Middle School

Middle Schools	Redditch, St. Bede's Catholic Middle
	Bromsgrove St Peter's Catholic First
Named Feeder Schools	 Redditch Our Lady of Mount Carmel Catholic First
	 Redditch St Thomas More Catholic First

NB The admission criteria of feeder school arrangements do not apply to the schools covered by catholic arrangements as these schools determine their own admissions policy.

St. Peter's Catholic First School is situated in the South Bromsgrove area. The school is officially part of the Redditch Catholic pyramid, but it does admit sizeable numbers of non-Catholic children who subsequently move on to the schools in the South Bromsgrove Pyramid.

- Schools with reasonable access to the curriculum and supporting accommodation, and Bathroom Management Area (BMA).
- Schools where access to the curriculum and supporting accommodation is limited. These schools do not have a BMA.
- Schools where building work is on site or planned to be carried out
- Oschools which have challenging accessibility issues or are yet to be assessed for specific PD accessibility purposes

^{*} Blessed Edward Oldcorne Catholic College also name a number of Church of England Schools as feeder schools.

^{**} Hagley Catholic High also has feeder schools which are outside of the county of Worcestershire. Please see the full admission arrangements for further details.